TT ROCKSTARS




PARENT GUIDE



WHERE TO FIND TT ROCKSTARS

- You can download TT Rockstars from the Apple Store and Google Play Store for free.
- You can also access this on laptops/computers: www.ttrockstars.com



- Once you've downloaded the app it will ask you to log in.
- Press the log in button



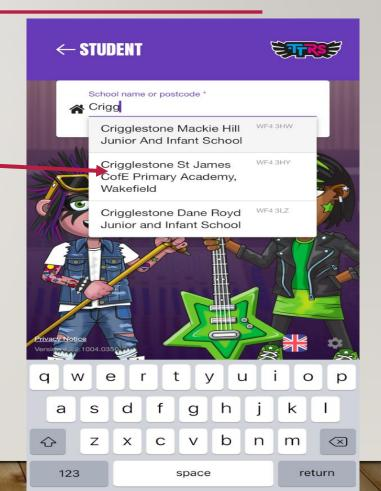
• Press the "school" option



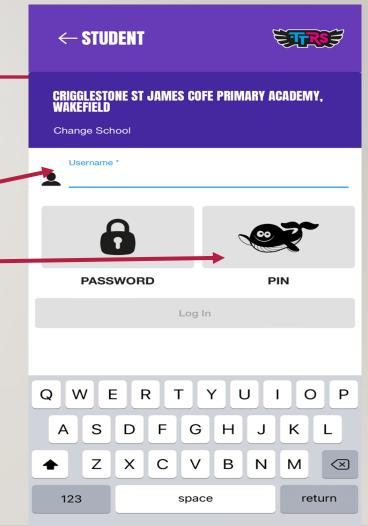
• Press the "student" option



- It will ask you for school name or postcode
- Type in "Crigglestone St James"
- When the school appears click on this option
- Children might need support with the logging in process

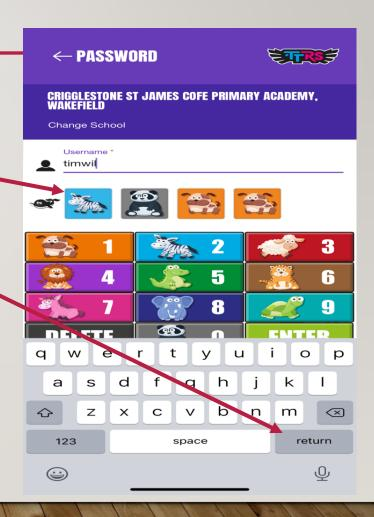


- Your child will have received their log in details (this will be in their reading log)
- Type in the username (it can be case sensitive).
- Then click on "pin"

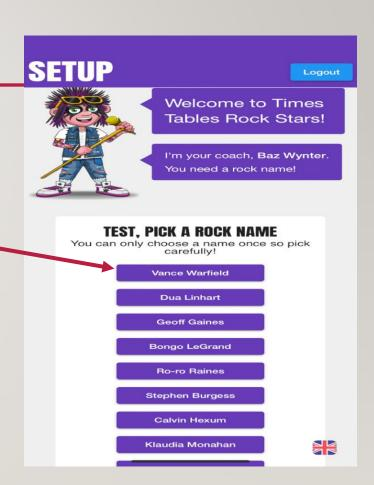




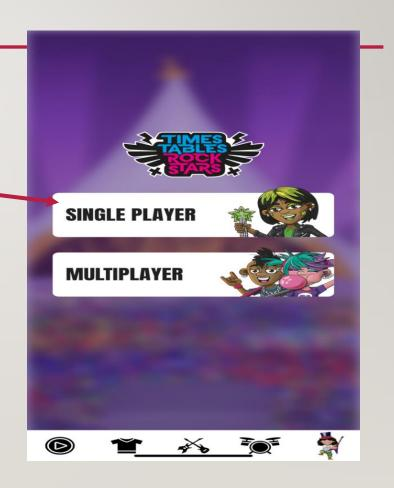
- Select the four pictures which are on your child's log in card
- Once you've done this press return
- Please note, the username and pin on the picture is made up and isn't an accessible account



- If it is your first time on TT Rockstars, you'll be asked to choose a Rock Name.
- Select one from the list (you can change this at any time in the game)



- Now you're ready to ROCK!!!
- Select single player



- There are 5 different games which you can play.
- Jamming and Garage focus on times tables which have been set for your child
- Gig, Studio and Soundcheck are based on all times tables.



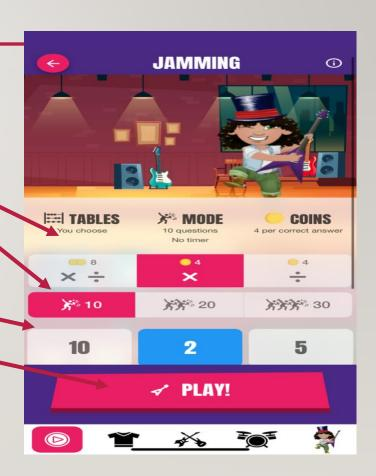
JAMMING

• Select Jamming



JAMMING

- You can choose whether you want to practise multiplication,
 division or multiplication and division questions
- You can select how many questions you want to answer.
- You can select which times tables you want to practise (you can choose more than one times table)
- Once you've made your selections, press "play"
- There is no time limit for this



JAMMING

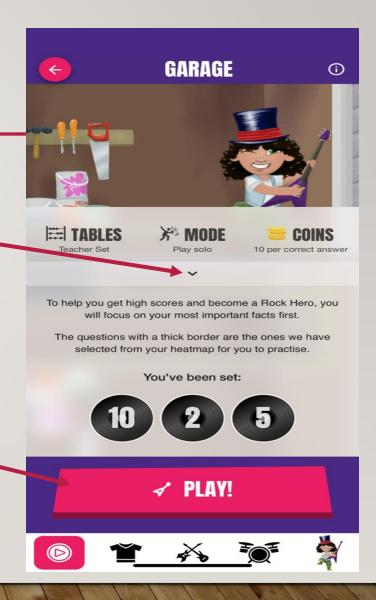
- You'll come to this screen
- Read the question, press the numbers for the answer
- Press enter to submit
- If you make a mistake press "delete"



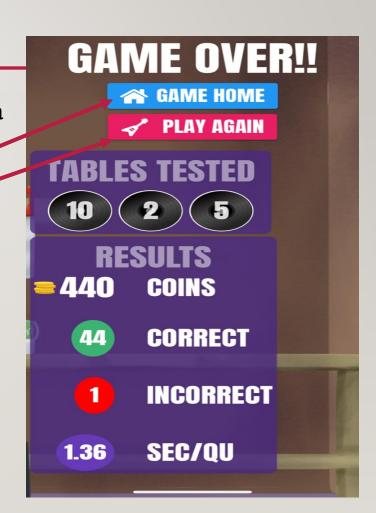
- On the game home, select Garage.
- These questions focus on the times tables which have been set for your child
- The scores will then go on your child's heatmap to see which questions they are confident with/need further support with



- If you press the arrow button it will allow you to choose if you play for I minute, 2 minute or 3 minutes
- These questions are a mix of multiplication and division questions
- When you are ready, press play



- Once you've completed the Garage questions it will generate a heat map for the next time you play
- Press "Game Home" to go back to the game menu
- Press "Play Again" to replay the garage game



- The heatmap shows you which questions your child is confident with and which they need additional practise with
- If you scroll down on this page it will give you a colour chart to support understanding the heatmap



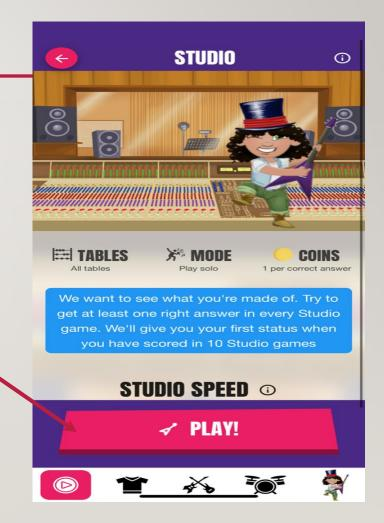
STUDIO

- Select Studio
- On Studio it is a test for all times tables
 - This is recommended for children in Year 4 onwards



STUDIO

To start Studio press play



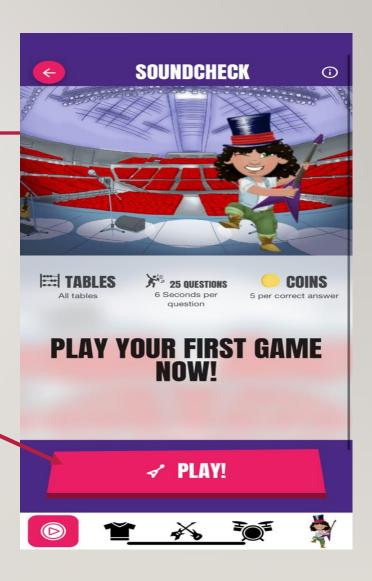
SOUNDCHECK

- Select Soundcheck
- On Soundcheck it is a test for all times tables
 - This is recommended for children in Year 4 onwards



SOUNDCHECK

- You have 25 questions to answer with a 6 second time limit for each question
- To start Soundcheck press play



GIG

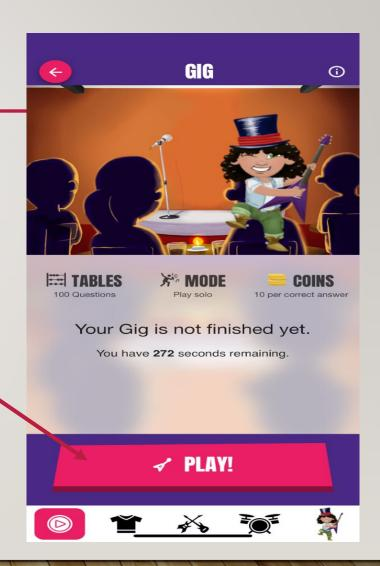
Select Gig

• On Gig it is times tables which have been set by your teacher



GIG

- Press Play to start Gig
- You have 300 seconds to answer 100 questions



EDITING YOUR ROCKSTAR

- For each correct answer you get playing TT Rockstars, you get 10 coins.
- You can use these coins to change your Rockstars outfit/instrument/hair
- Click the T-Shirt icon to access the store



QUESTIONS?

- We hope you have lots of fun playing on TT Rockstars and learning your times tables
- If you require a log in reset or further assistance please contact Mr Wildey on assistanthead@stjameacademy.co.uk



