





Parent Meeting Introduction to Read Write Inc.

Reading changes everything

Teach a child to read and keep that child reading and we will change everything.

And I mean everything.

Jeanette Winterson




At Penistone St Johns...

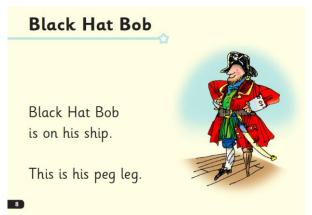
We learn to read, so we can read to learn.







Who is Read Write Inc. for?



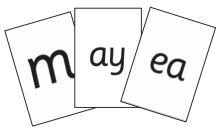








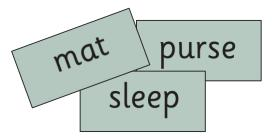
Read Write Inc. Phonics daily lessons















Bette		2999	73/23 🖘	2223	ann-	2119	TO CONTROL OF	Rest	(Indiana)	Date	7/2000	2008	731/201m	Phonics
₹\$	Get \	Σ}	Get W Purple	Σ}	Get \	\(\sigma\)	Get W Orange	Σ}	Get W Yellow	∑}	Get W	Σ}		Writing! Book
{3		₹3		₹3		₹3	Ĭ	₹3		₹3		₹3		SME
€\$		\(\S\\)		ᡌ	Mailing activities for fact 2 Pink Standardis 5-12 and Non-Outlan 2	*	Welling activities for left t 2 maps thought also 5-12 and kno-fiction backs	\$	Britispactivities for let it believe Storphysics 1-11 and Bandelium Brain	∑}		\(\S_{\}\)		Testate?
43		₹3		<		{ 3		₹3		₹3		{}		
Σ}		∑}		$\stackrel{\sim}{\simeq}$		\$,	Σ}		∑}		$\stackrel{\sim}{\Sigma}$		1
{3	0.0	{}	, o	₹3	°°	{}}	o	{ 3	00	₹3	o o	{}	°°	¢
Σ\$		Σ}	Enrice developed by B	Σ	Series developed	\$	Entire developed by R	Σ}	Series deceloped by P	Σ}		5	Servicestay	et by Note Ministra




Progress groups

- Group children by phonic stages.
- Teach to the group's challenge level.
- Re-assess all children every half term.



One-to-one tutoring – 'keep up, not catch up!'





What is phonics?

Sounds

mat

ship

Graphemes

demonstrate, containing, roamed, trivial, injured, whimper



English alphabetic code

- 44 sounds
- 26 letters
- Over 150+ graphemes (letter combinations)

One of the most complex alphabetic codes in the world.




Speed Sounds Set 1 and Set 2

Consonant sounds – stretchy

f	l	m	n	r	S	V	Z	sh	th	ng nk

Consonant sounds – bouncy



Vowel sounds – bouncy

Vowel sounds – stretchy

a	е	i	0	u	ay	ee	igh	ow
---	---	---	---	---	----	----	-----	----

Vowel sounds – stretchy

00 (oo ar	or ai	r ir	ou	oy
------	-------	-------	------	----	----



Pure Sounds (ruthmiskin.com)

Sound pronunciation guide





Speed Sounds Set 3

Consonant sounds

f	l	m	n	r	S	V	Z	sh	th	ng
ff	ll	mm	nn	rr	SS	ve	ZZ	ti		nk
ph	le	mb	kn	wr	se		s	ci		
					С		se			
					ce					

b bb	c k	d dd	g gg	h	j g	p pp	qu	t tt	w wh	X	y	ch tch
	ck ch				ge dge							


Vowel sounds

a	е	i	0	u	ay	ee	igh i-e	ow
	ea				а-е	e−e	î-e	o-e
					ai	y	ie	oa
						ea	i	0
						е	y	

00	00	ar	or	air	ir	ou	oy	ire	ear	ure
û-e			oor	are	ur	ow	oi			
ue			ore		er					
ew			aw							
			au							



Sounds + blending = word reading



sat



Meet Fred





Teach spelling using Fred Fingers

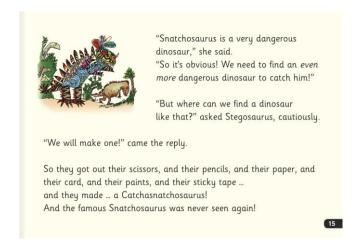




Three reads

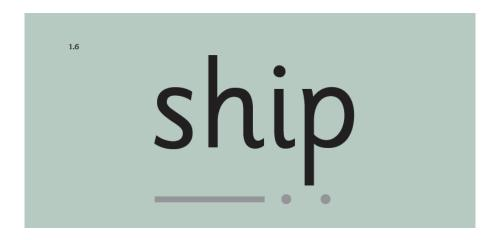









'Special Friends', 'Fred Talk'







Red Words

Ι

said

This is Red Hat Rob.



"I will grab that cash box," he said.



Which books will children bring home?











Home

Welcome to the Read Write Inc. Phonics eBook Library.

Here you'll find eBooks of the core Storybooks for *Read Write Inc. Phonics*, from the Sound Blending books to Grey level. There are also two non-fiction eBooks for each level, from Green to Grey. Click the resources tab to explore the collection, or download our overview chart for a full list.

You can assign these eBooks for pupils to read at home after the 'third read' of the book in class.

Ready to get started? Find out how to set up individual student logins and more on our support site.

Not subscribed yet? Find out how to subscribe to the Read Write Inc. Phonics eBook Library.





Virtual Classroom films





How do I use the Virtual Classroom?

- 1. Set aside 10 minutes to watch a film with your child each day.
- 2. Find a quiet space for your child to watch the film on a laptop or tablet.
- 3. Praise your child as they join in with the lesson make it fun!

The more they practise using these films, the quicker they'll learn to read.



What can I do?

- 1. Use pure sounds rather than letter names.
- 2. Use Fred Talk to help your child to read and spell words.
- 3. Listen to your child read their Storybook every day.
- 4. Watch the Virtual Classroom films together.
- 5. Read stories to your child every day.



Free Video Tutorials (ruthmiskin.com)

Back

Parents

A A A

Read Write Inc. Phonics - Learning to read at home

Parents films

The films below show parents and carers how we teach children to read and write with *Read Write Inc.* Phonics.

If your child is in a school that teaches *Read Write Inc.* or if you have bought a parent pack, the films will help you and your child practise together at home.

If you have a question for us, please get in touch via our Facebook or Twitter pages and subscribe to our YouTube channel.





Online resources available

Ruth Miskin Parents' Page:

https://www.ruthmiskin.com/parents/

Ruth Miskin Facebook:

https://www.facebook.com/miskin.education

Free e-books for home reading:

http://www.oxfordowl.co.uk/Reading/



Further Information

Glossary

Fred Talk - sounding out the word before reading (blending)

sound-blending - putting sounds together to make a word. e.q. c-a-t cat

special friends - sounds written with more than one letter, e.g. sh, ng, qu, ch

Speed Sounds – the individual sounds that make up words



Read stories to your child with feeling! The more you love the story, the more your child will love reading.

Booklet 1 tells you how to help your child: · read Set 1 Speed Sounds

- · blend sounds into words
- · read the Blending Books
- · read Red, Green and Purple Storybooks.

www.ruthmiskin.com/parents has many videos to help you help your child.

For more information on Read Write Inc., please talk to the Read Write Inc. manager in your child's school or visit www.readwriteinc.com.

OXFORD

Phonics

Reading at home **Booklet 1**

Your child is learning to read with Read Write Inc. Phonics, a very popular and successful literacy programme. This first booklet shows you how you can get your child off to a quick start.

Your child will learn to read in a very simple way. He or she will learn to:

- 1. Read letters by their 'sounds'
- 2. Blend these sounds into words
- 3. Read the words in a story.

Read Write Inc.



Read Write Inc.

Phonics_

Reading at **Booklet 2**

Your child is learning to read with Read Write Inc. Phonics, a very popular and successful literacy

Your child will learn to read in a very simple way.

- 1. Read letters by their 'sounds'
- 2. Blend these sounds into words





home

programme. This second booklet shows you how you can get your child off to a quick start.

He or she will learn to:





OXFORD







sound-blending – putting sounds together to make a word,

special friends – sounds written with more than one letter, e.g. sh, ng, gu, ch

Speed Sounds – the individual sounds that make up words



Read stories to your child with feeling! The more you love the story, the more your child will love reading.

Booklet 2 shows you how to help uour child practise reading:

- Sets 2 and 3 Speed Sounds
- · Pink, Orange, Yellow, Blue and Grey Storybooks.

www.ruthmiskin.com/parents has many videos to help you help your child.

For more information on Read Write Inc., please talk to the Read Write Inc. manager in your child's school or

OXFORD

Any questions?



